661 ACCU-PRO AT/MT BEDKNIFE GRINDERS

STANDARD FEATURES : :

ROBUST WELDED-STEEL FRAME DESIGN AND POWDER COATED FINISH

TRAVERSE SYSTEM - AUTOMATIC BELT DRIVE VARIABLE SPEED USING PROXIMITY SENSORS (66I AT) MANUAL TRAVERSE ON THE (66I MT). COGGED TRAVERSE BELT WITH 38" TRAVEL CAPACITY

INFEED - MANUAL

COOLANT - I PINT OF FLOOD COOLANT PROVIDED

CARRIAGE - "V" ROLLER CARRIAGE SINGLE POINT INFEED WITH ADJUSTABLE GRINDING WHEEL HEIGHT

RAILS - PRECISION GROUND ROUND RAILS WITH RECIRCULATION BALL BEARINGS

DIAMOND POINT DRESSER SYSTEM - SELF CONTAINED DRESSER SYSTEM

BEDKNIFE SET-UP - PERMANENT MAGNETS WITH SPRING-LOADED PLACEMENT PINS AND CENTERS FOR ADDED SUPPORT

► OPTIONAL EQUIPMENT ::

BORAZON GRINDING WHEEL FOR HARDENED BEDKNIVES PART #3700696

BECAUSE FOLEY COMPANY IS CONTINUALLY IMPROVING ITS PRODUCTS, SPECIFICATIONS ARE SUBJECT TO CHANGE WITHOUT NOTICE.

FOLEY

PRECISION AT PLAY

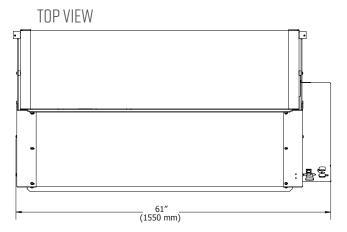
P: 1.715.426.5151

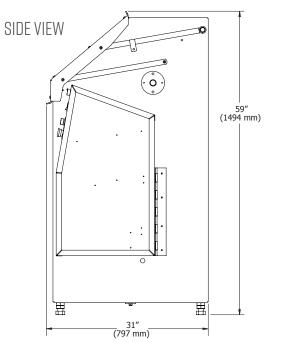
TOLL FREE: 1.800.225.9810

FOLEYCO.COM

► WEIGHT:: 730 LBS [331 KG]

► DIMENSIONS::





DISTRIBUTED BY:



©2019 FOLEY COMPANY. LIT-2019-10004




661 ACCU-PRO AT/MT BEDKNIFE GRINDERS



FOLEY 661ACCU-PRO

THE 661 ACCU-PRO AT + ACCU-PRO MT








PRECISION GRINDING HEAD







BELT DRIVE TRAVERSE SYSTEM ON 661 AT



6 BUILT IN DIAMOND DRESSER







INTERLOCK SAFETY SWITCH



ALL THE FEATURES YOU NEED WITHOUT BREAKING THE BUDGET

LEARN MORE: FOLEYCO.COM

PROTECTIVE SHIELD

► 661 ACCU-PRO::

BEDKNIFE SUPPORT TOOLING

USES PERMANENT MAGNET TO SECURE THE BEDKNIFE.

FULL FEATURED GRINDING HEAD DESIGN

ALLOWS FOR INCREMENTAL INFEEDS OF .001" (.025 MM) AS THE RIGID CARRIAGE MAKES GRINDING SMOOTH AND PRECISE.

AUTO-TRAVERSE FUNCTION ON 661 AT

TO TRAVERSE THE GRINDING HEAD AUTOMATICALLY DOWN THE LENGTH OF THE BEDKNIFE ON TWO PRECISION RAILS.